HEATED HOLDING



VWCSLIM-LINE LOW PROFILE DRAWER WARMERS





LISTE

SPECIFICATIONS

Food warming cabinet, one/two drawers, Vulcan-Hart Model No. VW1C/VW2C. Heavy duty 20 gauge polished stainless steel cabinet. 4" adjustable legs. Cabinet sides and top filled with 1" thick insulation. Oversize drawer pull handle. Heavy duty 14 gauge stainless steel drawer slides are removable for easy cleaning. Each self closing drawer includes one 12" x 20" x 6" stainless steel pan, one recessed thermostat adjustable to 190°F and one humidity control. One 475 watt (4 amp) heating element per drawer. Requires 120 volt, 60 Hz, single phase power supply. 6' power cord with NEMA 5-15 plug.

Exterior Dimensions:

VW1C: 201/4"w x 261/4"d x 15"h (with legs) VW2C: 201/4"w x 261/4"d x 25"h (with legs)

UL listed. UL listed to Canadian safety standards, Classified by UL to NSF Std. #4.

- VW1C One drawer
- VW2C Two drawers

STANDARD FEATURES

- Heavy duty 20 gauge polished stainless steel cabinet.
- 4" adjustable legs.
- Cabinet sides and top filled with 1" thick insulation.
- Oversize drawer handle.
- Heavy duty 14 gauge stainless steel drawer slides are removable for easy cleaning.
- Each self closing drawer includes one 12" x 20" x 6" stainless steel pan, one recessed thermostat adjustable to 190°F and one humidity control.
- One 600 watt (5 amp) heating element per drawer.
- Requires 120 volt, 60 Hz, single phase power supply. Furnished with 6' power cord with NEMA 5-15 plug.
- Lifetime warranty on heating elements and drawer slides.
- One year limited parts and labor warranty.

ACCESSORIES (Packaged & Sold Separately)

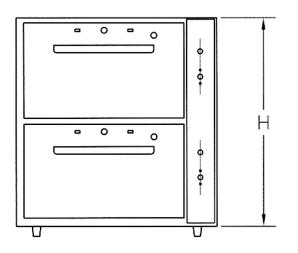
☐ Trim kit for built-in applications.

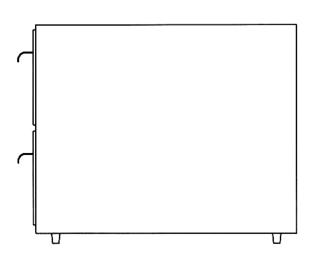
OPTIONS

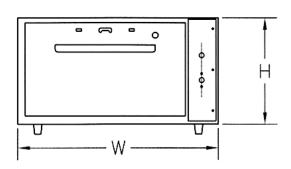
- □ 208/240 volt, 60 Hz, single phase with plug (NEMA 6-15).
- ☐ Two year extended limited parts and labor warranty.

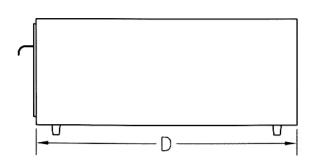


VWCSLIM-LINE LOW PROFILE DRAWER WARMERS









Model	Capacity Per Drawer	High	Deep	Wide	Shipping Weight	Volts	Watts
VW1C	12" x 20" x 6"	15" w/legs	26 ¹ / ₄ " 660mm	20 ¹ / ₄ " 514mm	70 lbs. 32 kg	120	600
VW2C	12" x 20" x 6"	25" w/legs	26 ¹ / ₄ " 660mm	20 ¹ / ₄ " 514mm	142 lbs. 64 kg	120	1,200

This appliance is manufactured for commercial use only and is not intended for home use.



a division of ITW Food Equipment Group LLC

P.O. Box 696 Louisville, KY 40201 Toll-free: 1-800-814-2028 Local: 502-778-2791 Quote & Order Fax: 1-800-444-0602